MATCH 4 LIGHT SUSPENSION

D101470-

base number

Finish Options

 $1. To \ build\ a\ product\ code\ in\ our\ configurator\ select\ the\ specify\ button\ on\ the\ base\ model\ \#\ product\ page$

2. To build a manual product code on this datasheet choose from the options listed below in blue font and add the suffix to the base model #

GENERAL

| Series: Match | |
|----------------------------|--|
| Subseries: Match 4 Light | |
| Brand: Quasar | |
| Division: Design | |
| Mounting Type: Suspension | |
| Mounting Location: Ceiling | |
| Subcategory: Pendant | |
| | |

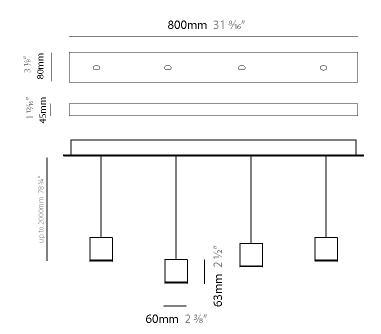
| Division. Design |
|---|
| Mounting Type: Suspension |
| Mounting Location: Ceiling |
| Subcategory: Pendant |
| PHYSICAL |
| Shape: Rectangle |
| Length (mm): 800 |
| Length (in): 31 ½ |
| Width (mm): 80 |
| Width (in): 3 1/8 |
| Height (mm): 63 |
| Height (in): 2 ½ |
| Max. Overall Height (mm): 2063 |
| Max. Overall Height (in): 81 $\frac{1}{4}$ |
| Light Distribution: Downlight |
| Weight (kg): 3 |
| Weight (lbs): 6.61 |
| Diffuser: Acrylic – See Finish Options |
| Fixture Finish: RED / ORG / YEL / GRN / LBL / TRA |
| Fixture Material: Aluminum |
| Cable Details: 2000mm Cable |

ELECTRICA

| ELECTRICAL | |
|--|--|
| Lamp Type: LED | |
| Input Wattage (W): 16 | |
| Total Output Wattage (W): 12.4 | |
| Dimming: Phase Dimming (120Vac Only) | |
| Driver Included: Yes | |
| Driver Location: Integrated | |
| Driver Type: Constant Current - Universal | |
| Driver Class: Class 2 | |
| Input Voltage (V): 120 - 277 | |
| Constant Current (MA): 350 | |
| Upon Request: (Not included - see components) Integral: Phase dimming @120Vac only | |
| LED | |
| Number of LEDs: 4 | |
| Color Temperature (°K): 2700 | |
| Max. Delivered Lumen (lm): 1100 | |
| CRI: >90 CRI | |
| Lamp Life (hrs): 50000 | |
| OPTICAL | |









RATINGS AND CERTIFICATIONS

IP rating: IP20

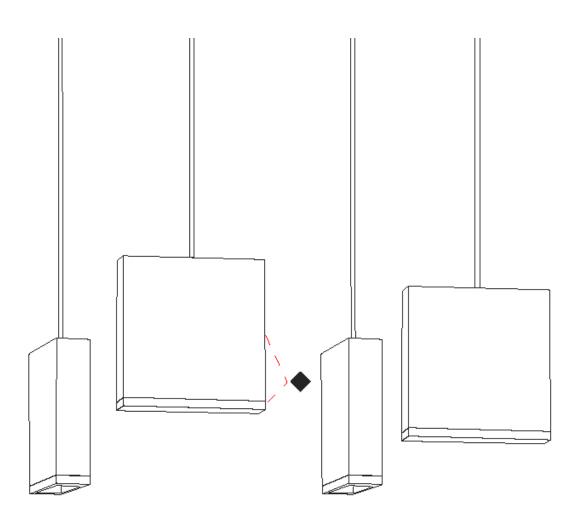
Certified By: Certified for North American Standards



MATCH 4 LIGHT SUSPENSION

D101470-

| PROJECT | |
|-----------|---|
| ТҮРЕ | _ |
| SPECIFIER | |
| QUANTITY | _ |
| DATE | _ |





MATCH 5 LIGHT SUSPENSION

D101471-

base number

Finish Options

1.To build a product code in our configurator select the specify button on the base model # product page


2. To build a manual product code on this datasheet choose from the options listed below in blue font and add the suffix to the base model #

GENERAL

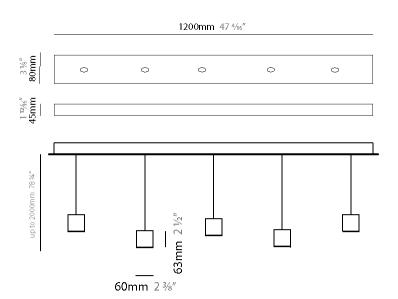
| Series: Match | |
|----------------------------|--|
| Subseries: Match 5 Light | |
| Brand: Quasar | |
| Division: Design | |
| Mounting Type: Suspension | |
| Mounting Location: Ceiling | |
| Subcategory: Pendant | |
| | |

| Division: Design |
|---|
| Mounting Type: Suspension |
| Mounting Location: Ceiling |
| Subcategory: Pendant |
| PHYSICAL |
| Shape: Rectangle |
| Length (mm): 1200 |
| Length (in): 47 1/ ₄ |
| Width (mm): 80 |
| Width (in): 3 ½ |
| Height (mm): 63 |
| Height (in): 2 ½ |
| Max. Overall Height (mm): 2063 |
| Max. Overall Height (in): 81 ½ |
| Light Distribution: Downlight |
| Weight (kg): 4 |
| Weight (lbs): 8.82 |
| Diffuser: Acrylic – See Finish Options |
| Fixture Finish: RED / ORG / YEL / GRN / LBL / TRA |
| Fixture Material: Aluminum |
| Cable Details: 2000mm Cable |
| |

| Cable Details: 2000iiiii Cable |
|--|
| ELECTRICAL |
| Lamp Type: LED |
| Input Wattage (W): 20 |
| Total Output Wattage (W): 15.5 |
| Dimming: Phase Dimming (120Vac Only) |
| Driver Included: Yes |
| Driver Location: Integrated |
| Driver Type: Constant Current - Universal |
| Driver Class: Class 2 |
| Input Voltage (V): 120 - 277 |
| Constant Current (MA): 350 |
| Upon Request: (Not included - see components) Integral: Phase dimming @120Vac only |
| LED |
| Number of LEDs: 5 |
| Color Temperature (°K): 2700 |
| Max. Delivered Lumen (lm): 1375 |
| CRI: >90 CRI |
| Lamp Life (hrs): 50000 |
| OPTICAL |









RATINGS AND CERTIFICATIONS

IP rating: IP20

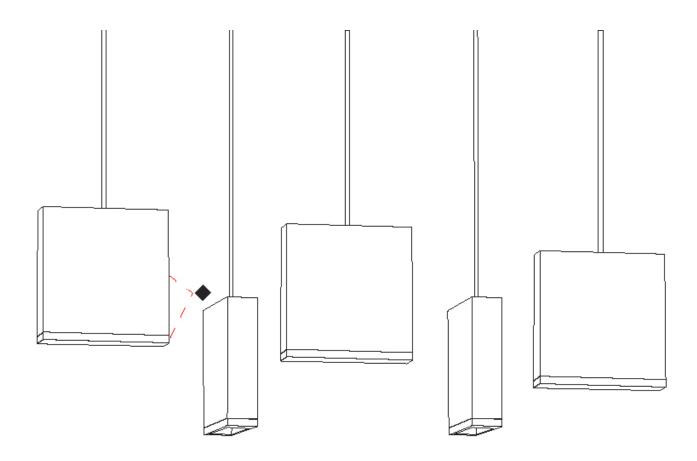
Certified By: Certified for North American Standards



MATCH 5 LIGHT SUSPENSION

D101471-

| ROJECT | |
|----------|--|
| /PE | |
| PECIFIER | |
| UANTITY | |
| ATE | |





MATCH 6 LIGHT SUSPENSION

D101472-

base number

Finish Options

1.To build a product code in our configurator select the specify button on the base model # product page

2. To build a manual product code on this datasheet choose from the options listed below in blue font and add the suffix to the base model #

GENERAL

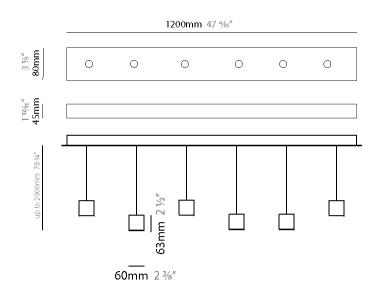
| Series: Match |
|----------------------------|
| Subseries: Match 6 Light |
| Brand: Quasar |
| Division: Design |
| Mounting Type: Suspension |
| Mounting Location: Ceiling |
| Subcategory: Pendant |
| PHYSICAL |

| Mounting Type: Suspension |
|---|
| Mounting Location: Ceiling |
| Subcategory: Pendant |
| PHYSICAL |
| Shape: Rectangle |
| Length (mm): 1200 |
| Length (in): 47 1/4 |
| Width (mm): 80 |
| Width (in): 3 1/8 |
| Height (mm): 63 |
| Height (in): $2\frac{1}{2}$ |
| Max. Overall Height (mm): 2063 |
| Max. Overall Height (in): 81 1/4 |
| Light Distribution: Downlight |
| Weight (kg): 4 |
| Weight (lbs): 8.82 |
| Diffuser: Acrylic – See Finish Options |
| Fixture Finish: RED / ORG / YEL / GRN / LBL / TRA |
| Fixture Material: Aluminum |
| Cable Details: 2000mm Cable |
| |

| ELECTRICAL |
|--|
| Lamp Type: LED |
| Input Wattage (W): 24 |
| Total Output Wattage (W): 18.6 |
| Dimming: Phase Dimming (120Vac Only) |
| Driver Included: Yes |
| Driver Location: Integrated |
| Driver Type: Constant Current - Universal |
| Driver Class: Class 2 |
| Input Voltage (V): 120 - 277 |
| Constant Current (MA): 350 |
| Upon Request: (Not included - see components) Integral: Phase dimming @120Vac only |
| LED |
| Number of LEDs: 6 |
| Color Temperature (°K): 2700 |
| Max. Delivered Lumen (lm): 1650 |
| CRI: >90 CRI |
| Lamp Life (hrs): 50000 |
| OPTICAL |









RATINGS AND CERTIFICATIONS

IP rating: IP20

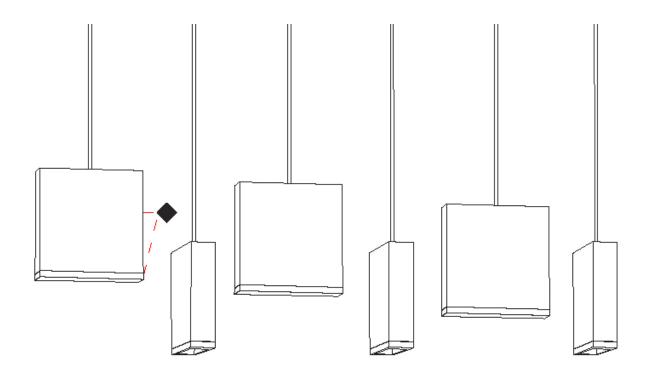
Certified By: Certified for North American Standards



MATCH 6 LIGHT SUSPENSION

D101472-

| PROJECT | | |
|-----------|--|--|
| TYPE | | |
| SPECIFIER | | |
| QUANTITY | | |
| DATE | | |





MATCH 7 LIGHT SUSPENSION

D101473-

base number

Finish Options

 $1. To \ build\ a\ product\ code\ in\ our\ configurator\ select\ the\ specify\ button\ on\ the\ base\ model\ \#\ product\ page$

2. To build a manual product code on this datasheet choose from the options listed below in blue font and add the suffix to the base model #

GENERAL

| Series: Match | |
|----------------------------|--|
| Subseries: Match 7 Light | |
| Brand: Quasar | |
| Division: Design | |
| Mounting Type: Suspension | |
| Mounting Location: Ceiling | |
| Subcategory: Pendant | |
| | |

| DIVISION. Design |
|---|
| Mounting Type: Suspension |
| Mounting Location: Ceiling |
| Subcategory: Pendant |
| PHYSICAL |
| Shape: Rectangle |
| Length (mm): 1400 |
| Length (in): 55 1/8 |
| Width (mm): 80 |
| Width (in): 3 ½ |
| Height (mm): 63 |
| Height (in): 2 ½ |
| Max. Overall Height (mm): 2063 |
| Max. Overall Height (in): 81 ½ |
| Light Distribution: Downlight |
| Weight (kg): 5 |
| Weight (lbs): 11.02 |
| Diffuser: Acrylic – See Finish Options |
| Fixture Finish: RED / ORG / YEL / GRN / LBL / TRA |
| Fixture Material: Aluminum |
| Cable Details: 2000mm Cable |

ELECTRICAL

| ELECTRICAL |
|--|
| Lamp Type: LED |
| Input Wattage (W): 28 |
| Total Output Wattage (W): 21.7 |
| Dimming: Phase Dimming (120Vac Only) |
| Driver Included: Yes |
| Driver Location: Integrated |
| Driver Type: Constant Current - Universal |
| Driver Class: Class 2 |
| Input Voltage (V): 120 - 277 |
| Constant Current (MA): 350 |
| Upon Request: (Not included - see components) Integral: Phase dimming @120Vac only [Class 1] |
| <u> </u> |
| LED |
| Number of LEDs: 7 |
| Color Temperature (°K): 2700 |
| Max. Delivered Lumen (lm): 1925 |
| CRI: >90 CRI |
| Lamp Life (hrs): 50000 |
| OPTICAL |

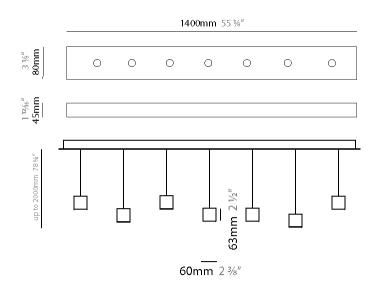
OPTICAL

RATINGS AND CERTIFICATIONS

| Certified By: Certified for North American Standards |
|--|
| IP rating: IP20 |







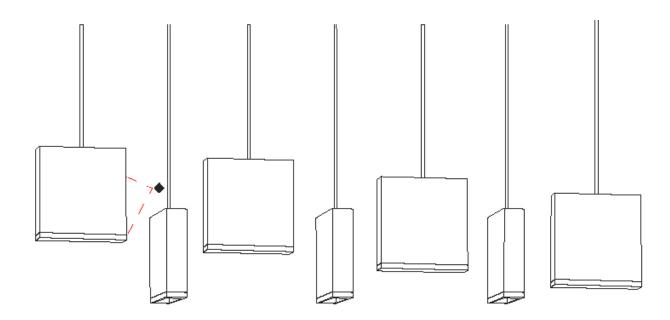




MATCH 7 LIGHT SUSPENSION

D101473-

| PROJECT | |
|-----------|--|
| ТҮРЕ | |
| SPECIFIER | |
| QUANTITY | |
| DATE | |



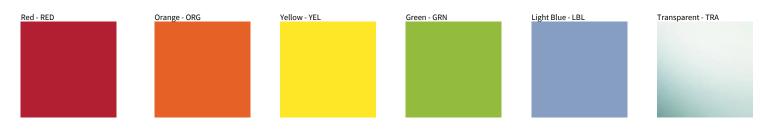




MATCH

| PROJECT | | |
|-----------|--|--|
| TYPE | | |
| SPECIFIER | | |
| QUANTITY | | |
| DATE | | |

Fixture Finish



Digital: Not all screens are calibrated the same, and therefore, colors will appear differently between screens. **Physical:** When texture is involved, there will be variations in color, character and tone within a product series and between product families.





MATCH

| PROJECT | | |
|-----------|--|--|
| TYPE | | |
| SPECIFIER | | |
| QUANTITY | | |
| DATE | | |

LEGEND

| L t I | wa w | | 8 N.S | | special LED (upon request) PGR_PGRW_tunable |
|---------------|--|----------|--|----------------|--|
| <u></u> | floor-mounted | Á | pivotable | ⊛ | special LED (upon request) RGB, RGBW, tunable, gold+, meat+, art+, fashion+ |
| 7 | wall and ceiling: recessed and surface mounted | S | rotating | 0 | warm dim / natural dimming LED |
| \uparrow | ceiling-mounted and wall-mounted | Œ | illuminate tilted | 0 | rechargeable battery powered |
| \rightarrow | wall-mounted | I | color of suspension cable | THESE | fixture with natural vivid LED (upon request) |
| Y | omni-directional light distribution | | length of suspension cable | CRI | color rendering index |
| | direct light distribution | | reflector degree selection | (K) | color temperature |
| | direct/indirect light distribution | s s | super spot | LM | lumen (luminous flux) |
| Y | indirect light distribution | ☀ | lens | ₩) | efficacy (lumens per watt) |
| | asymmetric light distribution | 8 | lens pack | UGR | Unified Glare Rating (UGR) range from 5-40 |
| | aura light distribution | 0 | shine ring | * | marine grade (AISI 316 stainless steel) |
| R | round wall or ceiling cut-out | 0 | integrated shine ring with diffuser | 3 | walk on |
| Z) | square wall or ceiling cut-out | Ġ | free individual colors 01-29 | ② | drive on |
| 4 | the supplied jig specifies the cutout dimensions | Ċ | individual colors: 00 (free of charge), 01-25 (extra charge) | DSC | Dark Sky Compliance |
| □ +,+ | minimum distance (meters) lamp - object | ♦ | luminaire part to be colored (F1) | Ġ | Americans with Disabilities Act (less than 4" off the wall located between 27"-84" from floor) |
| $\hat{\perp}$ | recessed depth | | luminaire part to be colored (F2) | | lamp protected against explosion |
| 1 | ceiling thickness in mm | | luminaire part to be colored (F3) | | blown glass using traditional methods by master glass blower |
| 1 | ceiling thickness selection | | luminaire part to be colored (F4) | () | acoustic material |
| | dimmable DP (phase), DV (0-10V), DD (dali), DS (step-dim) | • | luminaire part to be colored (F5) | | protection class I, protection insulation |
| <u>جه</u> | included or excluded LED driver/transformer/ control gear | • | color of 3-circuit adaptor | | protection class II, protection insulation |
| 8 | separately switchable | \odot | indirect diffuser | . (II) | ETL Certified to UL and CSA Standards |
| 9 | sensor | 0 | direct diffuser | ։ (Մ) «s | UL Certified to UL and CSA Standards |
| | remote control | \oplus | ball-proof (upon request) | (1) | CSA Certified to UL and CSA Standards |
| J | available upon request | 0 | accessory | (Z) | Certified for North American Standards |

IP RATING

| IP20 | protected against ingress of solid bodies greater than 12.5mm (finger) |
|-------|--|
| IP33 | protected against ingress of solid bodies greater than 2.5mm protected against sprays of water up to 60 degrees from the vertical (rain) |
| IP40 | protected against ingress of solid bodies greater than 1mm (wire) no protection against the ingress of moisture |
| IP43 | protected against ingress of solid bodies greater than 1mm (wire) protected against sprays of water up to 60 degrees from the vertical (rain) |
| [P44] | protected against ingress of solid bodies greater than 1mm (wire) protected against water splashed from all directions |
| IP54 | protected against limited ingress of dust (wet rooms/covered outdoor areas) protected against water splashed from all directions |
| IP65 | protected against ingress of dust protected against jets of water |
| IP66 | protected against ingress of dust protected against powerful jets of water or heavy seas |
| IP67 | protected against ingress of dust protected against immersion of water between 15cm - 1m for 30 minutes |
| IP68 | protected against ingress of dust protected against immersion of water under pressure for long periods |

IK RATING

above the surface)

| 100000 | 288 (400 C) - 26 5 (100 C) - 26 5 (|
|--------|---|
| IK02 | protected against 0.2 joules impact (equivalent to 0.25kg mass dropped from 80mm above the surface) |
| ІКОЗ | protected against 0.35 joules impact (equivalent to 0.25kg mass dropped from 140mm above the surface) |
| IK04 | protected against 0.5 joules impact (equivalent to 0.25kg mass dropped from 200mm above the surface) |
| IK05 | protected against 0.7 joules impact (equivalent to 0.25kg mass dropped from 280mm above the surface) |
| IK06 | protected against 1 joules impact (equivalent to 0.25kg mass dropped from 400mm above the surface) |
| IK07 | protected against 2 joules impact (equivalent to 0.5kg mass dropped from 400mm above the surface) $$ |
| IKOB | protected against 5 joules impact (equivalent to 1.7kg mass dropped from 300mm above the surface) |
| IK09 | protected against 10 joules impact (equivalent to 5.0kg mass dropped from 200mm above the surface) |

protected against 20 joules impact (equivalent to 5.0kg mass dropped from 400mm above the surface)

protected against 0.14 joules impact (equivalent to 0.25kg mass dropped from 56mm